final minutes

Criminal Justice Policy Commission Meeting

9:00 a.m. • Wednesday, April 4, 2018 Harry T. Gast Appropriations Room • 3rd Floor State Capitol Building 100 N. Capitol Avenue • Lansing, MI

Members Present:

Senator Bruce Caswell, Chair Representative Vanessa Guerra D.J. Hilson Sheryl Kubiak (via teleconference) Barbara Levine Sarah Lightner Sheriff Lawrence Stelma Jennifer Strange Judge Paul Stutesman Andrew Verheek

Members Excused:

Senator Patrick Colbeck Kyle Kaminski Laura Moody Representative Jim Runestad Judge Raymond Voet

I. Call to Order and Roll Call

The Chair called the meeting to order at 9:00 a.m. and asked the clerk to take the roll. A quorum was present, and absent members were excused.

II. Approval of March 7, 2018 CJPC Meeting Minutes

The Chair asked members if there were any corrections to the proposed March 7, 2018 CJPC meeting minutes. There were none. Commissioner Hilson moved, supported by Commissioner Lightner, to approve the minutes of the March 7, 2018 meeting as proposed. There was no further discussion. The minutes were approved by unanimous consent.

III. Chair Comments on Commission's Timeline and Goals for 2018

The Chair noted that, with the conclusion of the study of 17-year-olds, the Commission will return to the analysis of sentencing guidelines as specified in statute. He would like the Commission to issue a report with recommendations concerning sentencing guidelines by the end of the year. He added that Senator Proos has introduced a bill to extend the Commission's sunset date; however, he would still like a draft report to be ready by the October or November CJPC meeting with a vote on the final report to be taken at the December meeting.

IV. Data Subcommittee Update

The Chair then called on CJPC Data Administrator Grady Bridges for an update on the areas the Commission will be focusing on in preparation of the Commission's report. Mr. Bridges proceeded with an overview of the sentencing guidelines and straddle cell sentencing he will be analyzing to answer three research questions identified by the Data Subcommittee. (See attached handout for more details.) A discussion of the scope of his analysis including consideration of extenuating circumstances when looking at disparity rates and analyzing other cells beyond D-grid straddle cells followed. The lack of jail data and potential gaps in the data used to calculate recidivism rates were also considered and the exclusion of certain 4th habitual offenders was discussed. In response to a question from Commissioner Levine, Mr. Bridges will share the percentage of 4th habitual offenders who are excluded in his calculations. In addition, he will also share the statutes that define what offenses are included in Group 1 and Group 2. The Chair asked that explanations of what is included in Group 1 and Group 2 offenses be included in the Commission's report. The possibility of including race as a variable and identifying the offender characteristics that are taken into consideration were also discussed. Commissioner Kubiak commented that Grady has already compiled most of the data for Research Ouestion #1 and he should have the data research completed by the next meeting. The Chair noted it would be fair, in terms of a timeline, to allow two months for each research question. Commissioner Kubiak thought it might also be helpful to identify other research questions the Commission should analyze should the Commission's sunset date be extended. Judge Stutesman offered that having a list of offender characteristics might be helpful in determining other areas the Commission might want to consider analyzing. Mr. Bridges will put together a list of variables and data sets that are available and he will send that list to Commission members by the next meeting. Commissioner Strange inquired about the availability of mental health

Final CJPC Meeting Minutes April 4, 2018 Page 2

data and Mr. Bridges noted that it is available, but it is self-reported. Potential issue with other variables were also discussed.

V. Mental Health Subcommittee Update

Commissioner Lightner had no update to report. The Chair asked the subcommittee to follow-up with the Legislature on the CJPC mental health recommendation approved at the last CJPC meeting.

VI. Commissioner Comments

Representative Guerra suggested that, from a legislative perspective, it is helpful to keep things simple and clear when preparing the sentencing guidelines report.

Chair Caswell shared he has received feedback that the Commission's work on the study of 17-year-olds is very much appreciated by the Legislature. He is proud of the work that went into the report and expressed his thanks to everyone involved in the project.

VII. Public Comments

The Chair asked if there were any public comments. There were none.

VIII. Next CJPC Meeting Date

The next CJPC meeting is scheduled for Wednesday, May 2, 2018, at 9:00 a.m. in the Harry T. Gast Appropriations Room, 3rd Floor of the State Capitol Building.

IX. Adjournment

There was no further business. The Chair adjourned the meeting at 11:02 a.m.

(Minutes approved at the May 2, 2018 Criminal Justice Policy Commission meeting.)

CJPC Pilot Study Overview Sentencing Guidelines and Straddle Cell Sentencing

1. Study Goals:

Using data made available by the Michigan Department of Corrections our analysis seeks to provide answers to the following questions:

Research Question 1: To what extent are prison sentences, relative to intermediate sanctions, imposed on those who score in straddle cells on the D -Grid?

Research Question 2: For offenders with similar offense and offender characteristics, are there disparities in the rate of prison sentences? If so, what factors or characteristics are contributing to such disparities?

Research Question 3: Does the recidivism rate for those receiving a prison sentences differ significantly from those receiving intermediate sanctions?

2. Data Collection

The MDOC provided the commission with two datasets containing felony sentencing information from Jan. 1st, 2012 through Dec. 31st, 2016:

- BIR DEM contains demographic data associated with the sentencing event. There
 will be one record for each sentencing event (combinations of offender, sentence date,
 and sentencing county).
- b. BIR OFF the offense portion associated with the sentencing event. There could be multiple offense records for each sentencing event each potentially with their own sentencing guidelines and sentences.

3. Scope of Analysis

As discussed by the commission, the analysis in this study will focus on individuals sentenced between Jan. 1st, 2012 and Dec. 31st, 2016 and score within a straddle cell for Class D felony offenses. Furthermore, habitual offenders and those with probation violations will be excluded while considering the initial sentencing decision.

	PRV Level												
ov	A	4	I	3	(2	I)]]	Ŧ	I	7	Offender
Level	0 Pe	oints	1-9 F	oints	10-24	Points	25-49	Points	50-74	Points	75+ I	oints	Status
		6*		9*		11*		17*		23		23	
I	0	7*	0	11*	0	13*	0	21	5	28	10	28	HO2
0-9	U	9*	U	13*		16*		25		34	10	34	HO3
Points		12*		18*		22		34		46		46	HO4†
		9*		11*		17*		23		23		38	
п	0	11*	0	13*	0	21	5	28	10	28	19	47	HO2
10-24	0	13*	0	16*	0	25	5	34		34	19	57	HO3
Points		18*		22		34		46		46		76	HO4†
		11*		17*		23		23		38		57	
ш	0	13*	0	21	5	28	10	28	10	47	20	71	HO2
25-38	0	16*	0	25	3	34	10	34	19	57	29	85	HO3
Points		22		34		46		46		76		114	HO4†
		17*		23		23		38		57		67	
IV	0	21	5	28	10	28	19	47	29	71	24	83	HO2
35-49	0	25	3	34	10	34	19	57	29	85	34	100	HO3
Points		34		46		46		76		114		134	HO4†
		23		23		38		57		67		76	
V	-	28	10	28	10	47	20	71	24	83	20	95	HO2
50-74	5	34	10	34	19	57	29	85	34	100	38	114	HO3
Points		46		46		76		114	1	134		152	HO4†
		23		38		57		67		76		76	
VI	10	28	10	47	20	71	24	83	20	95	12	95	HO2
75+	10	34	19	57	29	85	34	100	38	114	43	114	HO3
Points		46		76		114		134		152		152	HO4†

Sentencing Grid for Class D Offenses --- MCL 777.65 Includes Ranges Calculated for Habitual Offenders (MCL 777.21 (3)(a)-(c))

† Certain fourth habitual offenders may be subject to a mandatory minimum sentence of 25 years' imprisonment. See MCL 769.12(1)(a).

Intermediate sanction cells are marked by asterisks, straddle cells are shaded, and prison cells are unmarked. The statutory percentage increases for habitual offenders are rounded down to the nearest whole month. The cell range may be less than the maximum possible minimum sentence by a fraction of a month.

The offense crime class roughly corresponds to the maximum term of imprisonment for all offenses in that class. For Class D offenses the maximum term of imprisonment is 10 years.

4. Data Overview

_

Table 1: Crime Groups

Sentencing Guidelines Crime Groups	Freq.	Percent
Crimes against a person ("Person")	1,432	24.56
Crimes against property ("Property")	1,282	21.99
Crimes involving a controlled substance ("CS")	2,425	41.60
Crimes against public order ("Pub ord")	194	3.33
Crimes against public safety ("Pub saf")	96	1.65
Crimes against public trust ("Pub Trst")	401	6.88

Offense	Freq.	Percent
Group 1 Offenses	2,299	
Arson	81	3.52%
Assault	766	33.32%
Assaultive Other	103	4.48%
Burglary	1,088	47.32%
CSC	213	9.26%
Other Sex Offenses	48	2.09%
Group 2 Offenses	3,531	
Drugs	2,852	80.77%
Forgery/Embezzle	31	0.88%
Fraud	17	0.48%
Larceny	370	10.48%
Malicious Destruction	18	0.51%
Other Non-Assaultive	243	6.88%

Table 2: Offenses by Offense Group*

*Note: As stated in the *Michigan Department of Corrections, Reentry Administration - Office of Community Corrections Biannual/Annual Report (October 2017* : Group 1 includes offenses that are typically assaultive in nature and are more likely to receive prison sentences or longer terms of local incarceration due to the seriousness of the offense and the risk to public safety. Group 2 includes offenses that are typically non-assaultive in nature. These offenses may not be assessed as a risk to public safety depending on circumstances, and therefore may be appropriate for consideration of community based supervision.

Table 3: Number of Offenders and Prison Sentences by Offense Variable Level and Prior Record Level

Sentencing Grid for Class D Offenses --- MCL 777.65

_			PRV	Level		
ov	Α	В	С	D	E	F
Level	0 Points	1-9 Points	10-24 Points	25-49 Points	50-74 Points	75+ Points
Ι					1,127	1,142
0-9	-	-	-	-	Prison: 322	Prison: 514
Points					28.57%	45.01%
п				1,219	615	
10-24	-	-	-	Prison: 310	Prison: 264	-
Points				25.43%	42.93%	
			421	291		
III	-	-	Prison: 104	Prison: 120	-	-
25-38						
Points			24.70%	41.24%		
IV		144	402			
35-49	-	Prison: 37	Prison: 146	-	-	-
Points		25.69%	36.32%			
V	240	108				
50-74	Prison: 62	Prison: 37	-	-	-	-
Points	25.83%	34.26%				
VI 75+	121 Prison: 61	-	-	-	-	-
Points	50.41%					

Page 4

Table 4: Number of Offenders and Plea Deals by Offense Variable Level and Prior Record Level

Sentencing Grid for Class D Offenses --- MCL 777.65

			PRV	Level		
ov	Α	В	С	D	Е	F
Level	0 Points	1-9 Points	10-24 Points	25-49 Points	50-74 Points	75+ Points
I					1,127	1,142
0-9	-	-	-	-	Plea Deal: 1046	Plea Deal: 1070
Points					92.81%	93.70%
п				1,219	615	
10-24	-	-	-	Plea Deal: 1108	Plea Deal: 548	-
Points				90.89%	89.11%	
ш			421	291		
25-38	-	-	Plea Deal: 340	Plea Deal: 249	-	-
Points			80.76%	85.57%		
IV		144	402			
35-49	-	Plea Deal: 102	Plea Deal: 296	-	-	-
Points		70.83%	73.63%			
V	240	108				
50-74	Plea Deal: 174	Plea Deal: 67	-	-	-	-
Points	72.50%	62.04%				
VI 75+	121 Plea Deal: 79	-	-	-	-	-
Points	65.29%					

Table 3	3:	Sentencing	Decisions	by	Type
---------	----	------------	-----------	----	-------------

Sentence Type	Freq.	Percent
Prison	1,977	33.91
Jail	684	11.73
Jail/Probation	2,338	40.10
Probation	799	13.70
Other*	32	0.55

^{*}Note: Other Sentences in this sample include: Community Service Only [1], FIA (DSS) [11], and Fines/Costs/Restitution Only [20].

County	Freq.	Percent	Cumulative
Wayne	1,347	23.10	23.10
Macomb	543	9.31	32.42
Kent	399	6.84	39.26
Genesee	279	4.79	44.05
Kalamazoo	228	3.91	47.96

Table 4: Sentencing by County - Top 5

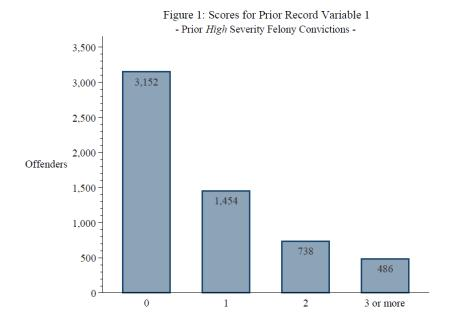
Table 5: Summary Statistics

Variable	Obs.	Mean	Std. Dev.	Minimum	Maximum
Age	5,830	33.76	11.47	13	85
Age at 1 st Arrest	5,829	19.37	7.99	7	85
Sentencing					
Probation (Days)	3,137	963.24	401.07	67	2192
Jail (Days)	3,022	231.60	123.75	1	365
Prison (Years)	1,977	1.64	0.79	0	12

<u>Table</u>	6:	Offender	Gender

Gender	Freq.	Percent
Female	580	9.95
Male	5,250	90.05

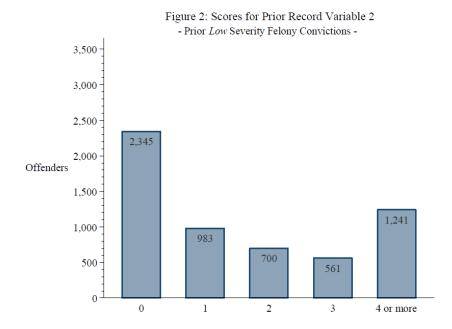
Final CJPC Meeting Minutes April 4, 2018 Page 9

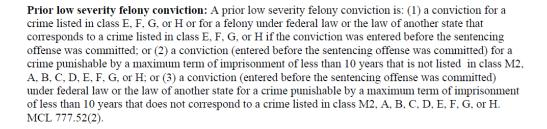




(1) a conviction for a crime listed in class M2, A, B, C, or D or for a felony under federal law or the law of another state that corresponds to a crime listed in class M2, A, B, C, or D if the conviction was entered before the sentencing offense was committed; (2) a conviction (entered before the sentencing offense was committed) for a felony punishable by a maximum term of imprisonment of 10 years or more that is not listed in class M2, A, B, C, D, E, F, G, or H; or (3) a conviction (entered before the sentencing offense was committed) under federal law or the law of another state for a felony punishable by a maximum term of imprisonment of 10 years or more that is not listed in class M2, A, B, C, D, E, F, G, or H; or (3) a conviction (entered before the sentencing offense was committed) under federal law or the law of another state for a felony punishable by a maximum term of imprisonment of 10 years or more that does not correspond to a crime listed in class M2, A, B, C, D, E, F, G, or H. MCL 777.51(2).

Final CJPC Meeting Minutes April 4, 2018 Page 10





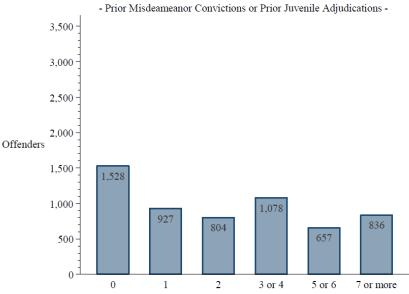


Figure 3: Scores for Prior Record Variable 5



